

21" TUBULAR SKYLIGHTS Drop Ceiling, Warehouse and Office Models



Dark warehouses and commercial office buildings are no match for Natural Light's 21" tubular skylights. Installed on virtually any type of roof surface in under two hours, our 21" commercial units are capable of delivering up to 1,450 watts of light without heat gain or the heat loss of a standard framed-in skylight.







LIGHT OUTPUT:	Illuminates up to 700 sf Equivalent of up to 1,450 watts
FLASHING TYPES:	Flat Roof Flashing Curb Mount Flashing
LIGHT FIXTURES:	Transition Box for Drop Ceilings Warehouse Trim Ring Standard Ceiling Trim Ring
AVAILABLE ACCESSORIES:	Electric Light Kit Dimmer Kit Additional Light Pipe Angle Adapter



PRISMATIC

SKYBRITE

STANDARD TRIM RING

WAREHOUSE TRIM RING

PRISMATIC





25 YEAR WARRANTY

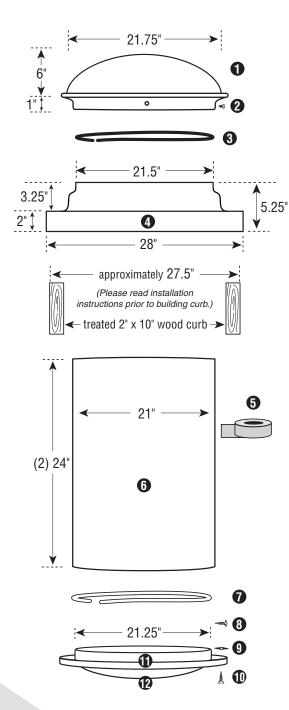
FLAT ROOF FLASHING

ICC-ES LISTED • HURRICANE TESTED & APPROVED FLORIDA BUILDING CODE APPROVED

www.nltubular.com



21" Commercial Tubular Skylight Technical Specifications



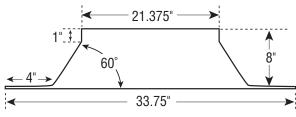
TUBULAR SKYLIGHT COMPONENTS:

- 1. Clear UV Protected, 100% High Impact Modified Acrylic Dome
- 2. (4) Phillips Head Stainless Steel ¹/₄" Sheet Metal Screws
- 3. Black Nylon Horse Hair Gasket (self-Adhesive)
- 4. Commercial Pure Grade, 1100 Series Aluminum Flashing
- 5. Heavy Duty Foil Tape
- 6. Light Pipe, (2) 24" Sections per Kit
- 7. White Nylon Horse Hair Gasket (self-adhesive)
- 8. (6) Tek Screws
- 9. (3) Black Speed Nuts
- **10.** (3) 1 ¹/₂" Phillips Head Screws
- 11. White Powder Coated Aluminum Trim Ring/Ceiling Ring
- **12.** High Impact Acrylic Diffuser

COVERAGE AREA - up to 700 sq. ft. WATTAGE OUTPUT EQUIVALENT - up to 1,450 watts MAXIMUM TUBE LIGHT LENGTH - 20 feet



21" FLAT ROOF FLASHING



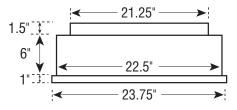
WAREHOUSE TRIM RING

for suspended installations in open ceilings



TRANSITION BOX

for drop ceiling installations



www.nltubular.com